

PBS KIDS and the PBS KIDS Logo are registered trademarks of Public Broadcasting Service and used with permission.



Learn at Home with PBS KIDS



Week of January 18th

Hello, Families!

Welcome to **Learn Along Bingo**! We're happy to share PBS KIDS activities with you and to work with PBS member stations and community partners across the country to help support learning at home. With Learn Along Bingo, children can view, explore, and play as they learn alongside their PBS KIDS friends on the PBS KIDS 24/7 channel. We hope your family will use it to inspire learning each and every day.

It's Lights and Shadows Week!

In this packet, there are printable activities and everyday learning ideas for you and your child to choose from. As you complete each square, mark it off to celebrate the learning.

Learning Spotlight: Shadows

This week, we're investigating light and shadows. We will learn that some materials block light creating a dark shadow on any surface beyond them, where the light cannot reach.

Show What You Know: I Spy Shadows Activity

The last activity in this packet is a perfect way for children to learn how light cannot pass through some materials.


Tune in: Watch CURIOUS GEORGE at 4pm on Tuesday, January 19th on the PBS KIDS 24/7 channel.

Ready for more? Watch your favorite PBS KIDS shows on the 24/7 channel and live stream at pbskids.org/video/livetv or on PBS Wisconsin.

Happy learning! PBS KIDS



Find free activities, articles and tips to support at-home learning on pbskidsforparents.org PBS KIDS and the PBS KIDS Logo are registered trademarks of Public Broadcasting Service. Used with permission.






Find more games and activities at pbs.org/parents/learn-at-home

PBS KIDS and the PBS KIDS Logo are registered trademarks of Public Broadcasting Service. Used with permission. Made available by the Corporation for Public Broadcasting, a private corporation funded by the American people.

Corporation for Public Broadcasting Match the animals to their shadows. Cut along the dotted lines. Place the cards, face down on a flat surface. Choose two as you work to match the animals to their shadows. If you find a pair, keep the cards. If you do not find a pair, turn the cards over in their place. Then, try again until you find all four pairs.





Matching Animals and Shadows

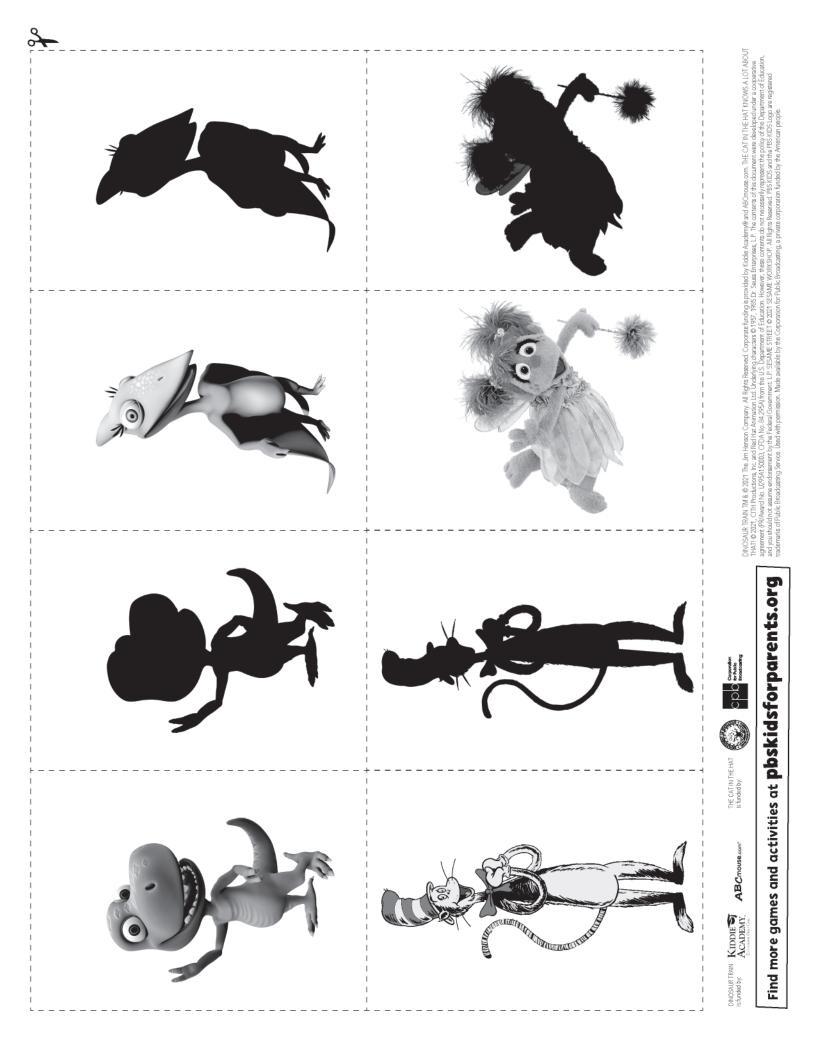
> PBS KIDS and the PBS KIDS Logo are registered trademarks of Public Broadcasting Service. Used with permission. Made available by the Corporation for Public Broadcasting, a private corporation funded by the American people.

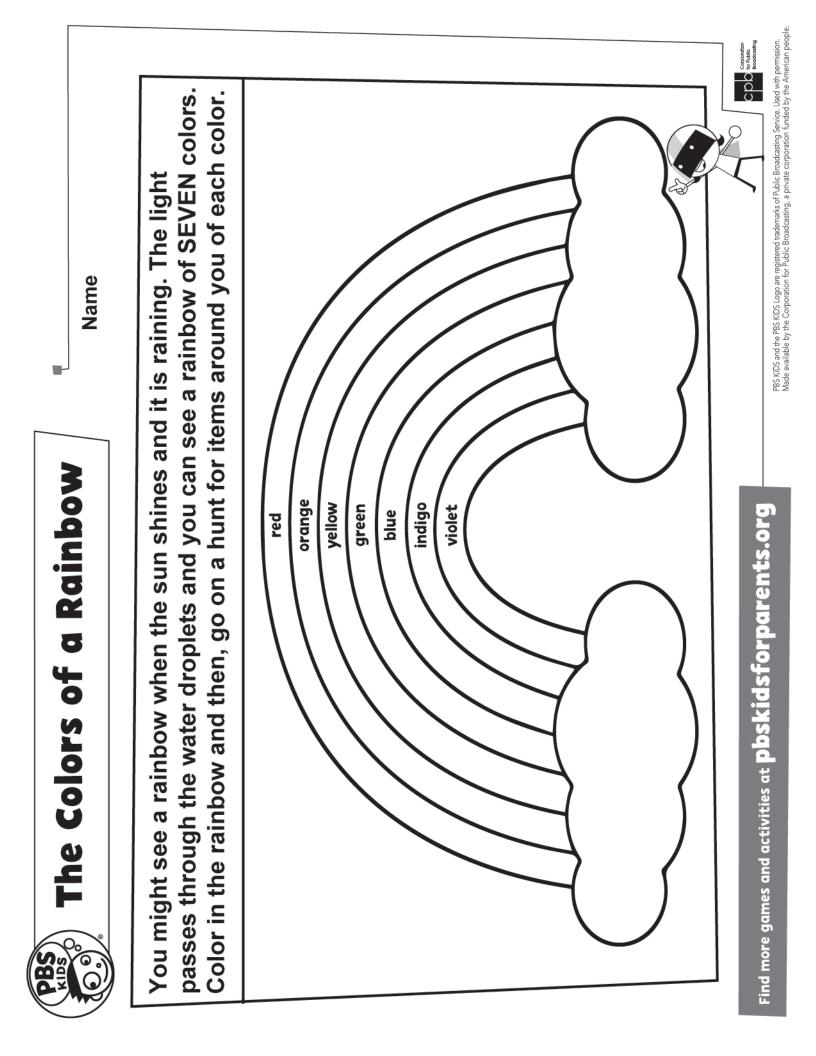
PBS Shadow Cards

you. Place the cards face down on a flat surface. Choose two as you work to match the PBS KIDS characters to their shadows. If you find a pair, keep the cards. If you do not find a pair, Instructions: Cut along the dotted lines. Invite someone to play a matching game with pairs did each player find? What strategy did you use to match the characters with their turn the cards over in their place. Then, try again until you all find ten pairs. How many shadows?













Shadow Puppets

Instructions: With the help of an adult, cut along the dashed lines. Tape or glue a straw or wooden craft stick to the back of the puppet.



You can create a shadow puppet show! In a dark space (like a room with little light), shine a light on the puppet. Do you see the shadow? The puppet blocks the light from passing through it.





Find more games and activities at pbskidsforparents.org




DANIEL TIGER'S NEIGHBORHOOD © 2012 Fred Rogers Company. All rights reserved. PBS KIDS and the PBS KIDS Logo are registered trademarks of Public Broadcasting Service. Used with permission. Made available by the Corporation for Public Broadcasting, a private corporation funded by the American people.



Shadow Puppets

Instructions: With the help of an adult, cut along the dashed lines. Tape or glue a straw or wooden craft stick to the back of the puppet.



You can create a shadow puppet show! In a dark space (like a room with little light), shine a light on the puppet. Do you see the shadow? The puppet blocks the light from passing through it.



Find more games and activities at pbskidsforparents.org








Shadow Puppets

Instructions: With the help of an adult, cut along the dashed lines. Tape or glue a straw or wooden craft stick to the back of the puppet.



Find more games and activities at **pbskidsforparents.org**

2021 SESAME WORKSHOP, ALL RIGHTS RESERVED. PBS KIDS and the PBS KIDS Logo are registered trademarks of Public Broadcasting Service. Used with permission. Made available by the Corporation for Public Broadcasting, a private corporation funded by the American people.








Splash

Shadow Puppets

Instructions: With the help of an adult, cut along the dashed lines. Tape or glue a straw or wooden craft stick to the back of the puppet.



You can create a shadow puppet show! In a dark space (like a room with little light), shine a light on the puppet. Do you see the shadow? The puppet blocks the light from passing through it.

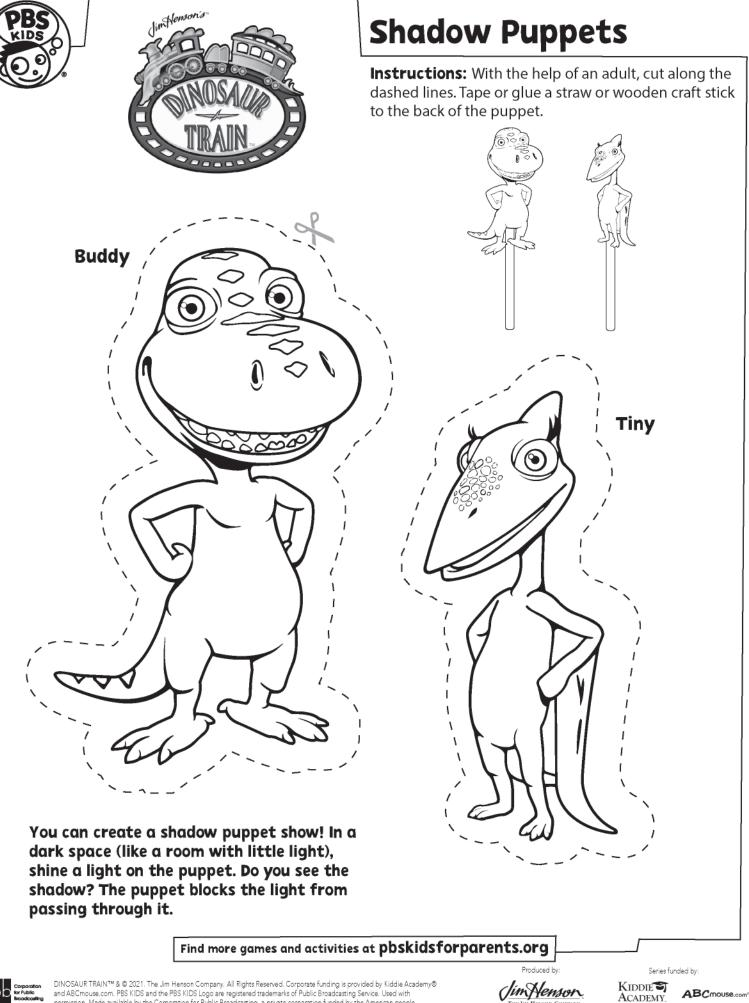
Find more games and activities at pbskidsforparents.org



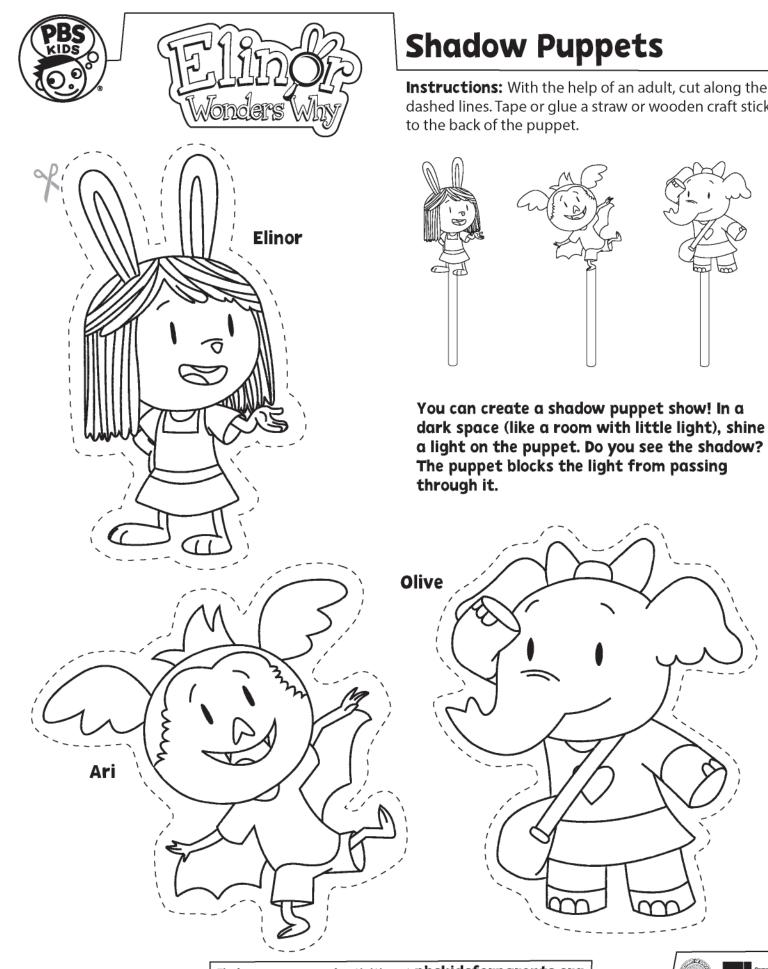
SPLASH AND BUBBLES TM & © 2021 with permission. Made available by the

Bubbles

Construction of the second sec



DINOSAUR TRAIN™ & © 2021. The Jim Henson Company. All Rights Reserved. Corporate funding is provided by Kiddie Academy® and ABCmouse.com. PBS KIDS and the PBS KIDS Logo are registered trademarks of Public Broadcasting Service. Used with permission. Made available by the Corporation for Public Broadcasting, a private corporation funded by the American people.

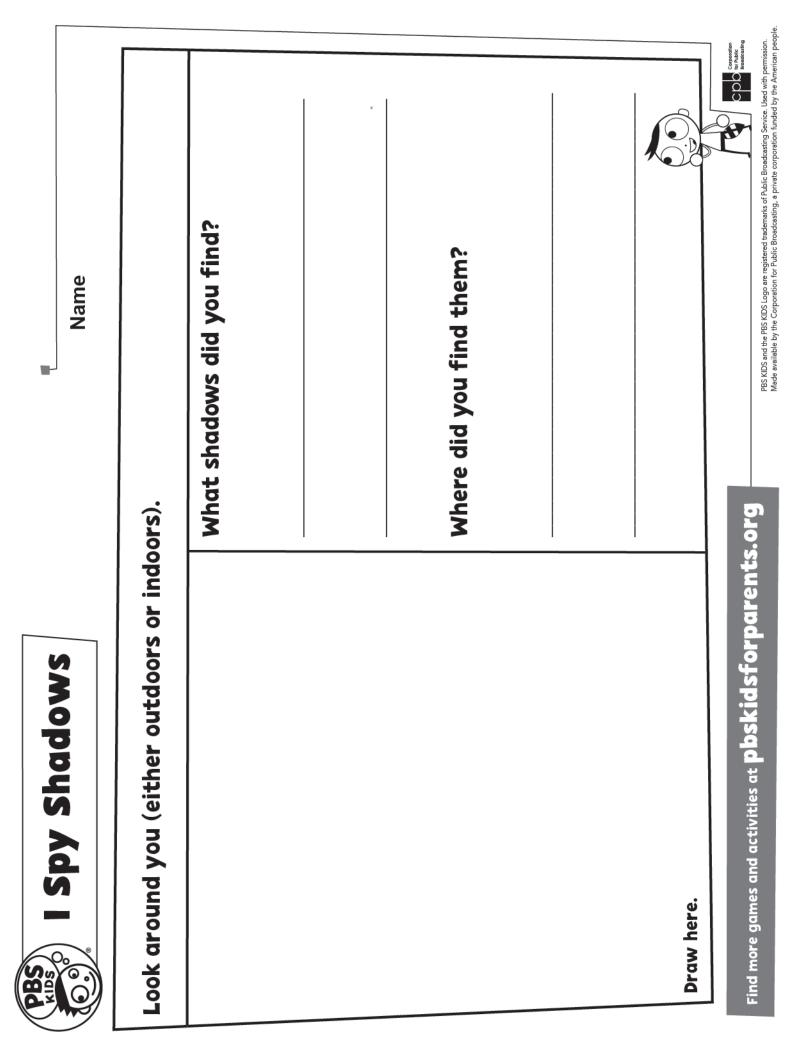


Find more games and activities at pbskidsforparents.org

Funding for ELINOR WONDERS WHY is provided by a Ready To Learn Grant from the Department of Education; the Corporation for Public Broackasting, a private corporation funded by the American People; and by public television viewers. The contents of this document w developed under a grant from the Department of Education. However, those contents do not necessarily represent the policy of the Department of Education, and you should not assume endorsement by the Federal Government. The project is funded by a Ready. To Learn grant (PRVJMMAD No. U295AT00003, CFDA No. 48 4256A) provided by the Department of the Corporation for Public Broackasting. Service. Used with permission. Made available by the Corporation for Public Broackasting.

Shadow Puppets

Instructions: With the help of an adult, cut along the dashed lines. Tape or glue a straw or wooden craft stick





Learn at Home with PBS KIDS

Schedule Begins October 5, 2020

Explore reading, math, science, life lessons, and more on the PBS KIDS 24/7 channel and live stream! The TV schedule below offers you and your child a chance to learn anytime alongside your favorite PBS KIDS characters.

TIME (M-F)	SHOW	GRADE	
6/5c am	Splash and Bubbles	РК-К	Science
6:30/5:30c am	WordWorld	РК-К	Literacy
7/6c am	Peg + Cat	РК-К	Math
7:30/6:30c am	Peep and the Big Wide World	РК-К	Science
8/7c am	Sid the Science Kid	PK-K	Science
8:30/7:30c am	Super WHY!	PK-K	Literacy
9/8c am	Pinkalicious & Peterrific	PK-1	The Arts
9:30/8:30c am	Clifford the Big Red Dog	PK-K	Social & Emotional Learning, Literacy
10/9c am	Let's Go Luna!	K-2	Social Studies
10:30/9:30c am	Dinosaur Train	PK-K	Science
11/10c am	The Cat in the Hat Knows a Lot About That!	PK-1	Science & Engineering
11:30/10:30c am	Martha Speaks	K-2	Literacy
12 pm/11c am	Nature Cat	K-3	Science
12:30 pm/11:30c am	Ready Jet Go!	K-2	Science & Engineering
1/12c pm	Arthur	K-2	Social & Emotional Learning
1:30/12:30c pm	Odd Squad	K-2	Math
2/1c pm	Cyberchase	1-5	Math
2:30/1:30c pm	Molly of Denali	K-2	Literacy
3/2c pm	Pinkalicious & Peterrific	PK-1	The Arts
3:30/2:30c pm	Elinor Wonders Why	РК-К	Science & Engineering
4/3c pm	Sesame Street	РК-К	Literacy, Math, Social & Emotional Learning
4:30/3:30c pm	Daniel Tiger's Neighborhood	РК-К	Social & Emotional Learning
5/4c pm	Curious George	РК-К	Math, Science & Engineering
5:30/4:30c pm	Curious George	РК-К	Math, Science & Engineering
6/5c pm	Wild Kratts	K-2	Science
6:30/5:30c pm	Wild Kratts	K-2	Science

Access FREE, at-home learning activities, tips, and more on pbskidsforparents.org



Learn at Home with PBS KIDS

Play and learn anytime and anywhere with free apps from PBS KIDS! Use the chart below to find the app that aligns to your child's grade, learning goal, and favorite PBS KIDS show - then download it on your on your mobile or tablet device to play online, offline, or anytime.


Apps for Social & Emotional Learning

Daniel Tiger for Parents	PK-K	Social & Emotional Learning
PBS KIDS Games app	K-2	Multiple Learning Goals
PBS KIDS Video app	K-2	Multiple Learning Goals

Apps for Literacy Learning

Dinosaur Train A to Z	PK-K	Literacy, Science	
Molly of Denali	K-2	Literacy	
PBS KIDS Games app	K-2	Multiple Learning Goals	
PBS KIDS Video app	K-2	Multiple Learning Goals	





Apps for STEM Learning (Science, Technology, Engineering & Math)

PBS Parents Play & Learn	PK-K	Literacy, Math
Play & Learn Engineering	PK-K	Science and Engineering
Play & Learn Science	PK-K	Science
Splash and Bubbles for Parents	PK-K	Science
Splash and Bubbles Ocean Adventure	PK-K	Science
The Cat in the Hat Builds That!	PK-K	Science and Engineering
The Cat in the Hat Invents	PK-K	Science and Engineering
Jet's Bot Builder: Robot Games	K-2	Science and Engineering
Photo Stuff with Ruff	K-2	Science

······································				
Ready Jet Go! Space Explorer	K-2	Science		
Ready Jet Go! Space Scouts	K-2	Science and Engineering		
Nature Cat's Great Outdoors	K-3	Science		
PBS KIDS ScratchJr	1-2	Coding		
Outdoor Family Fun with Plum	1-3	Science and Engineering		
Cyberchase Shape Quest	1-5	Math, Science		
PBS KIDS Games app	K-2	Multiple Learning Goals		
PBS KIDS Video app	K-2	Multiple Learning Goals		



PBS KIDS and the PBS KIDS Logo are registered trademarks of Public Broadcasting Service. Used with permission.